

EVACUATION PROTOCOL



Pay attention to the notification from the alarm system




In case of evacuation, follow floor wardens'/security's instructions





- Run
- Collect unnecessary belongings
- Use the lift
- Take pictures, video
- Go against the current evacuation flow

If exit door cannot open, press the emergency button nearby



Gather at assembly points, stay calm, and wait for announcement





ASSEMBLY POINTS



DO



- Stay calm during the evacuation process
- Follow instructions at the assembly point
- Call wardens/security guards for help if needed
- Only return to your location after the official announcement